Year 1 and Year 1: Beech, Birch, Cedar and Cherry

Friday 3rd November 2023

PE/forest days:

News and reminders

Birch: Thursday and every other Wednesday (alternating with forest school)

Beech: Monday and every other Tuesday (alternating with forest school)

Cedar: Thursday and every other Wednesday (alternating with forest school)

Cherry: Thursday and every other Friday (alternating with forest school)

Children should come into school in their correct PE kit for PE and forest days.

Please ensure that your child is wearing the Bierton P.E. hoodie, blue Bierton P.E. t-shirt and black leggings/joggers. On forest days please ensure your child has wellies and waterproofs.

We would also like to remind everyone that due to health and safety, earrings need to be removed or taped for PE lessons. Unfortunately, we cannot help children to remove their earrings or put them back in.

Year 2 children will be visiting St James' church on **Wednesday 8th November** to think about 'Remembrance' and what it means. They will look at the poppy displays and visit the war memorial. This is linked to our current history topic of 'Remembrance'.

Diary dates

- Wednesday 8th November Year 2 to visit St James' church
- Monday 13th November Children to watch year 4 Remembrance service
- Friday 17th November Children in Need Day (more info to come)
- Friday 24th November Parents invited in to look at children's work (2.45pm)

Amazing Author visit!

This week we met a fantastic author called Ross Montgomery who came in to school and read his new book, The thing at 52. Using the children's suggestions, he designed a new monster and took questions afterwards.



Homework

Just a reminder that homework is set on a Monday and is due by the following Monday.

The homework requirements in Year 1 and 2 are:

- Maths task to be completed on Purple Mash
- Spelling task to be completed on Purple Mash
- 15 minutes across the week on Numbots
- 15 minutes across the week on TTRockstars
- Daily reading; either phonics book and book bag book or Accelerated Readaer book (complete at least one quiz on Accelerated Reader each week)
- Website for Accelerated Reader: <u>https://global-zone61.renaissance-go.com/educatorportal/entry?t=6703196</u>

Our learning

Maths

The children have been working incredibly hard in maths. They have learnt part/whole models, subtraction equations and subtracting by crossing out. We have just started to use number lines to find answers to subtraction equations.

Science

We have learnt how the weather changes throughout the different seasons and how trees change throughout the year. This half term we will be learning about different materials.

Music

This half term we will be learning about tempo. We will learn how we can use our body and voice to match the tempo of different pieces of music.

Spanish

The children have become very confident in Spanish. They know how to greet each other, ask how each other are and to say goodbye. This term we will be learning colours and

Literacy

In literacy we have been learning how to write effective sentences. We have been working hard to include adjectives, verbs and adverbs. We have been reading the story 'Last stop on market street.' The children have particularly enjoyed their experience day: travelling on a bus and describing the sounds, sights, smells they could see when travelling on the bus. In the weeks to come will be writing about Remembrance Day.

R.E.

Phonics

The children have

will be contacted

about your child's

phonics groups soon.

been reassessed, you

In RE we have started our new unit 'Should we celebrate Harvest or Christmas?' We have begun the unit by discussing Harvest and why we give thanks for the food and crops we have been blessed with.

Humanities

This half term we will be learning about Guy Fawkes and the gunpowder plot. The children will be sequencing the events and using drama to explore how Guy Fawkes felt at the time of the plot.

ear 1

Our learning

Literacy

At the end of the last half-term the children completed their brilliant poems, "If I was in charge of the world" where they included some frightening amendments to life as we know it. They have now moved on to a new fiction unit based on the book 'Stardust' by Jeanne Willis. We continue to focus on neat presentation and using our powerful vocabulary to create amazing descriptions.

Science

We continue to work on our 'materials' topic where we conducted an experiment using different materials and testing their properties eg: strength, flexibility, stretchiness.

R.E.

The children have started their new unit: 'Do religious symbols mean the same to everyone?' We started by looking at different types of symbols and organizing the into 'religious' and 'not religious', We will be looking out for different types of religious symbols when we visit the church next week.

Music

In music we used glockenspiels to follow a simple melody and then went on to create our own amazing compositions with a focus on timing and repeated sequences.

Maths - We have been working very hard to develop our understanding of written methods for addition and subtraction. We have been using cherry diagrams to partition numbers and moved on to using the column method firstly to add and then to subtract. Initially, this can seem a challenge as there are many steps but the children are developing their confidence by practicing this method frequently.

Humanities

The children completed their unit on 'Ludwig Guttmann and the Paralympics' and this culminated in a visit to the Heritage Centre at Stoke Mandeville. The children have now moved on to their new history topic of 'Remembrance'.

Year 2

Spirituality

Our children had a special assembly when Graham from 'Open the Book' visited to talk about his important charity and where our donations go. Thank-you for all that was sent in; this will make a real difference.

Year 2 visit to the Guttmann centre and assembly



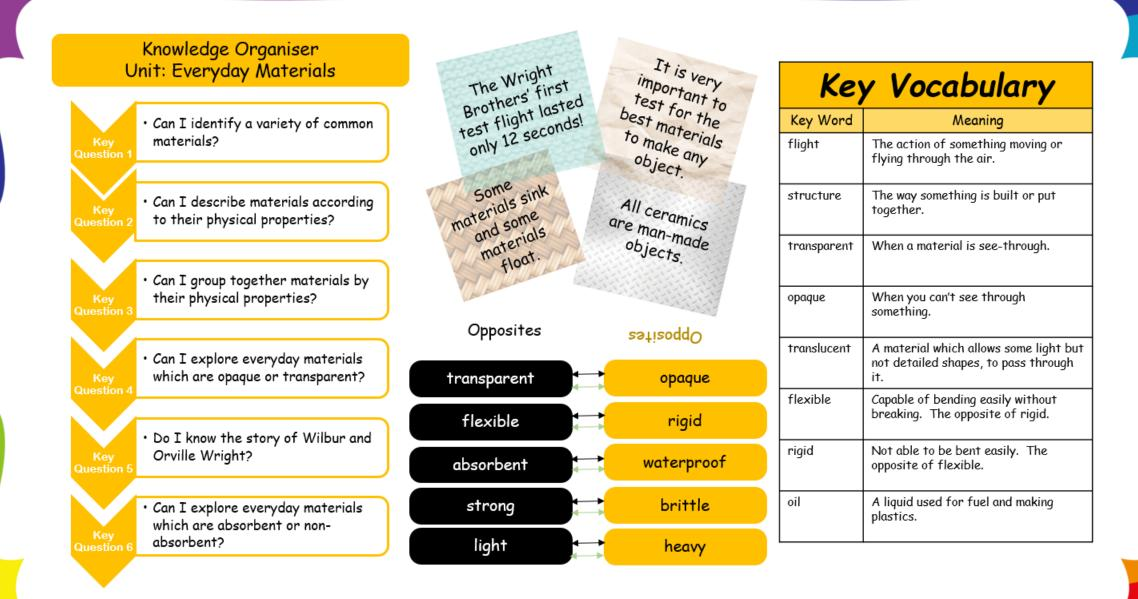


Year 2 went to the Heritage Centre at Stoke Mandeville just before half-term and learnt all about the amazing work of Ludwig Guttmann. They were able to examine different artifacts such a Paralympic torches and sports equipment used by former Paralympians in the museum and took part in roleplays to recreate important events from history. The children learnt that the 1984 Paralympics were actually hosted at Stoke Mandeville and we took a tour around the stadium to learn more about this.



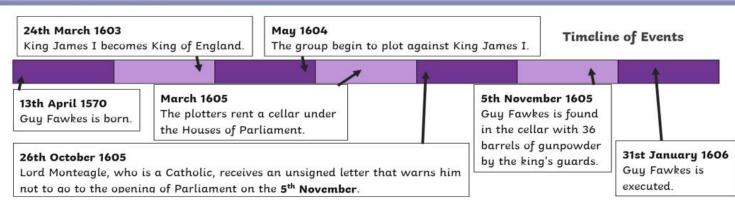


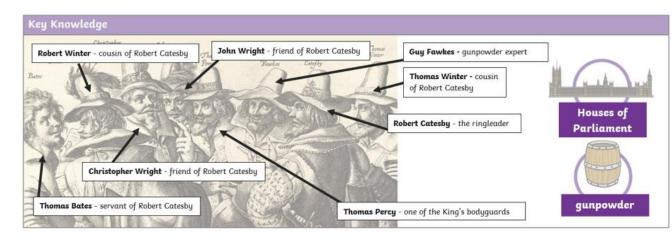
Science Knowledge Organiser



Year 1

GUY FAWKES & THE GUNPOWDER PLOT





GUY FAWKES & THE GUNPOWDER PLOT

Key Vocabulary				
The Gunpowder Plot	A plot to blow up the Houses of Parliamen to kill King James I and his government.			
Catholics	Members of the Catholic church.			
Protestants	Christians who are not Catholic.			
Houses of Parliament	The building in London where the government works.			
Gunpowder	An explosive powder that was used in guns			

Historical Skills Vocabulary			
primary source	Information and objects that come from the time being studied.		
secondary source	Interpretations of information and objects which are produced after the time being studied.		

Top Takeaways

I can say what the Gunpowder plot was and who was involved.		
I can say when this happened.		
I can explain how the plot was stopped.		
I can explain why we celebrate Bonfire Night.		
I can explain how Bonfire Night celebrations have changed over recent		
history.		

Science Knowledge Organiser

Materials)
------------------	---

Learning Question	Short date	LP = 1,2 or 3	Presentation
Week 1: Can I identify and compare materials and their uses?			
Week 2: How do I select the right materials to build a bridge?			
Week 3: Can I explore the stretchiness of materials?			
Week 4: Who is Charles Macintosh and John McAdam and what materials did they use?			

Key Vocabulary				object	A thing that can be used. For example a
materials	Materials are what objects are made from.			material hard	door, chair, car, table are all objects. Materials are what an object is made from. Not easily broken or bent.
suitability	Suitability means having the properties	Squash an object by pushing both hands together.	Bend an object by grabbing both ends of the object and bringing the ends inwards together.	soft	If something is soft, it is easy to cut, fold or change the shape of.
	which are right for a specific purpose.		- Contraction	stretchy	Can be pulled to make it longer or wider without breaking.
properties	This is what a material is like and how it behaves (soft, stretchy, waterproof).			shiny dull	Reflects light easily. Doesn't reflect light. Doesn't look bright
	· · · · · · · · · · · · · · · · · · ·	Twist an object by turning your hands in opposite directions.	Stretch an object by pulling your hands slowly and gently apart.	uun	or shiny.

If something is rough, it feels and looks uneven or bumpy.

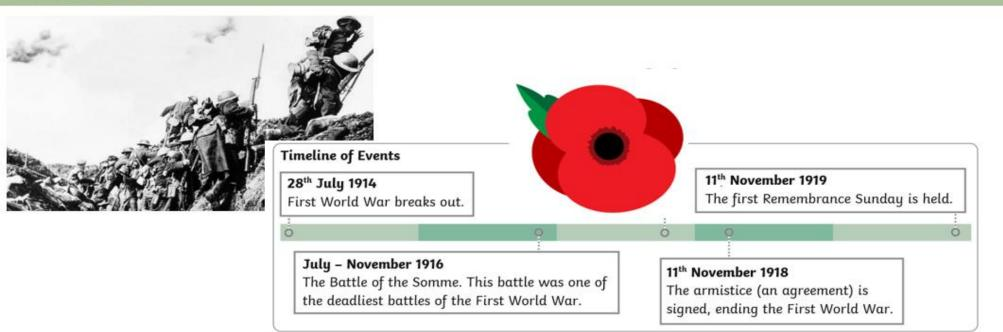
rough

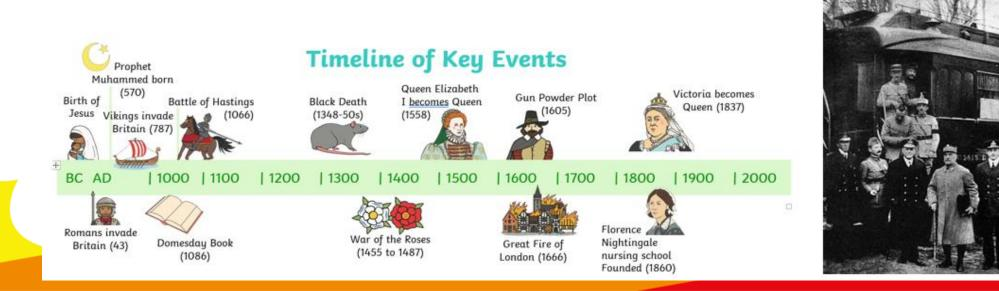
Humanities Knowledge Organiser

REMEMBRANCE

Year 2

Y2





Key Vocabulary				
army	The group of soldiers who are trained to fight against an enemy.			
courage	To be brave and do something even when you may be scared.			
front line	The front lines were the areas closest to the fighting, where soldiers waited in the trenches to fight.			
peace	A time without any fighting or wars.			
рорру	A red flower. Poppies grew in the battlefields after the First World War ended. They are worn as a symbol of remembrance .			
remembrance	Remembering important events such as wars and the people who fought in them.			
trenches	Long, narrow ditches dug in the ground, where soldiers lived when waiting to fight.			
war	Fighting between 1 or more countries.			

Top Takeaways

I can explain what memories are and why it

is important to keep memories alive.

I can say why we have Remembrance Day.

I can explain how Remembrance Day is

commemorated.

I can explain the significance of war memorials.

Historical Skills Vocabulary			
primary source	Information and objects that come from the time being studied.		
secondary source	Interpretations of information and objects which are produced after the time being studied.		